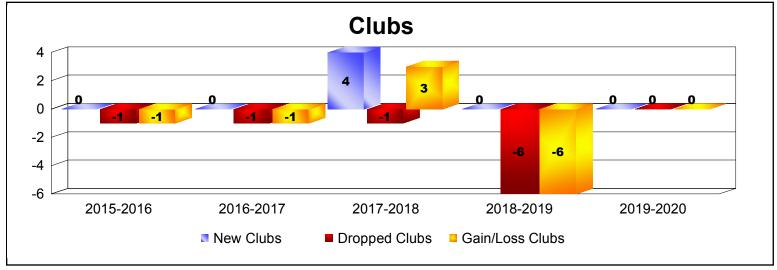
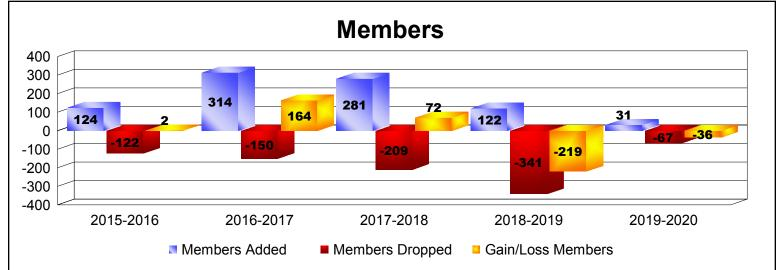
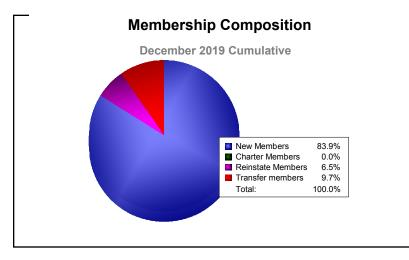
District F 1

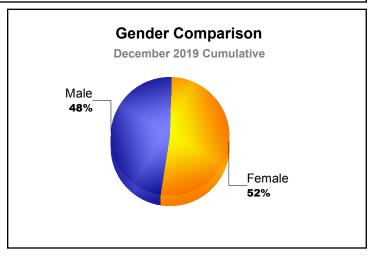
As of December 2019 Cumulative

Year	New Clubs	Dropped Clubs	Gain/ Loss Clubs	New Members	Charter Members	Reinstate Members	Transfer Members	Total Member Added	Total Members Dropped	Gain/ Loss Members
2015-2016	0	-1	-1	101	7	8	8	124	-122	2
2016-2017	0	-1	-1	303	1	5	5	314	-150	164
2017-2018	4	-1	3	137	118	23	3	281	-209	72
2018-2019	0	-6	-6	76	2	39	5	122	-341	-219
2019-2020	0	0	0	26	0	2	3	31	-67	-36
Average	1	-2	-1	129	26	15	5	174	-178	-3









MBR0065 Page 1 of 1 1/6/2020 4:35:51AM